Downstream Plasma Applicator, WR284

GERLING

Model GA6101

The GA6101 Downstream Plasma Applicator was designed as general purpose tool for plasma process development. It features a quartz plasma tube fitted between standard stainless steel vacuum fittings which are easily disassembled for tube replacement. Standard Swagelok® fittings are provided for water cooling as well as waveguide perforations for viewing and/or additional forced air cooling of the plasma tube.

To facilitate process development for different gas recipes, the waveguide is designed with flanges at both ends. This allows connection to a sliding short circuit (such as model GA1205) which helps to optimize microwave coupling as the load impedance varies with gas recipe. For basic installations a fixed position short can be installed in place of the sliding short circuit.

A popular feature for laboratory applications is the quick-connect waveguide flange style which allows rapid assembly and disassembly of adjacent waveguide components using single screw clamps (model GA8410).

General Specifications:

Wavequide WR284

Flanges UG-584/U with taper Frequency 2450 MHz nominal

Input Power 1.5 kW continuous max. (process dependent

and may require additional cooling)

ISO NW40, Type 304 stainless steel Vacuum Flanges

Parker Parofluor® O-rings

Water Fittings Stainless steel Swagelok® 1/4" nuts and

ferrules: Copper tubing and channels

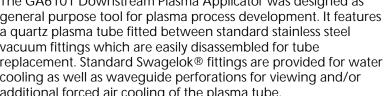
Construction Dip brazed aluminum waveguide Finish Chemical film; Black textured paint

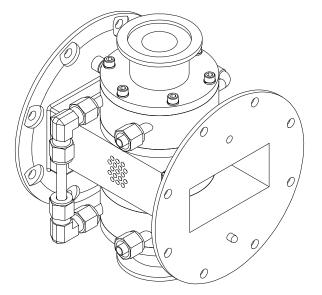
Options:

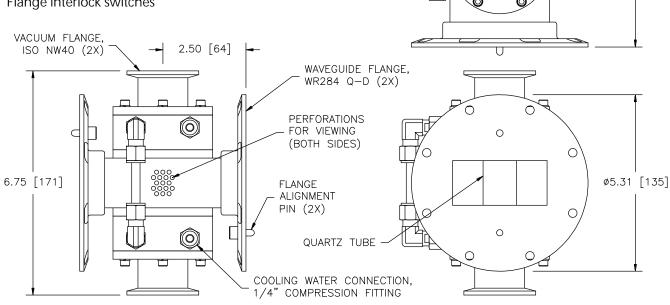
Alternate vacuum flange styles

Integrated waveguide termination (fixed or sliding)

Flange interlock switches









© 2003 Gerling Applied Engineering, Inc. PO Box 580816 • Modesto, CA 95358 • USA Phone: +1-209-527-8960 • Fax: +1-209-527-5385 E-mail: sales@2450MHz.com • Web: www.2450MHz.com

5.00 [127]